

Data Sheet N1263, Rev. A

SDURB830 SDURD830

RoHS 🗭

SDURB830/SDURD830 ULTRAFAST RECTIFIER

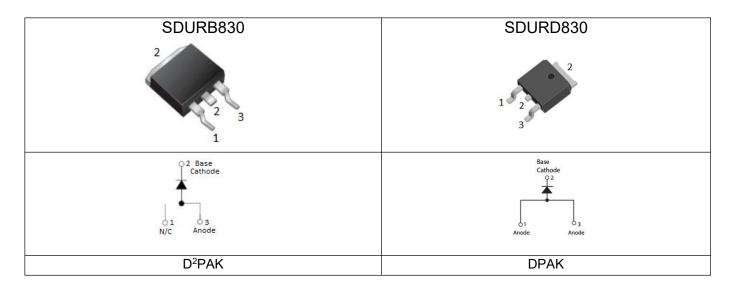
Applications

Technical Data

- Antiparallel diode for high frequency switching devices
- Anti saturation diode
- Snubber diode
- Free wheeling diode in converters and motor control circuits
- Rectifiers in switch mode power supplies (SMPS)
- Inductive heating and melting
- Uninterruptible power supplies (UPS)
- Ultrasonic cleaners and welders

Features

- Ultra-Fast Switching
- High Current Capability
- Low Reverse Leakage Current
- High Surge Current Capability
- Plastic Material has UL Flammability Classification
 94V-O
- "-A" is an AEC-Q101 qualified device
- This is a Pb Free Device
- All SMC parts are traceable to the wafer lot
- Additional testing can be offered upon request



Maximum Ratings:

Characteristics	Symbol	Condition	Max.	Units
Peak Repetitive Reverse Voltage Working Peak Reverse Voltage DC Blocking Voltage	V _{RRM} V _{RWM} V _R	-	300	V
Average Rectified Forward Current	I _{F (AV)}	50% duty cycle @Tc=105°C, rectangular wave form	8	А
Peak One Cycle Non-Repetitive Surge Current	I _{FSM}	8.3ms, Half Sine pulse	80	А

• China - Germany - Korea - Singapore - United States •

http://www.smc-diodes.com - sales@ smc-diodes.com -



SDURB830 SDURD830



Electrical Characteristics:

Characteristics	Symbol	Condition	Тур.	Max.	Units
Forward Voltage Drop*	V _{F1}	@ 8A, Pulse, T _J = 25 °C	1.01	1.3	V
	V _{F2}	@ 8A, Pulse, T _J = 125 °C	0.91	1.2	V
Reverse Current*	I _{R1}	$@V_R = rated V_R$ T _J = 25 °C	0.05	10	μA
	I _{R2}	$@V_R = rated V_R$ T _J = 125 °C	30	500	μA
Reverse Recovery Time	trr	I⊧=500mA, I _R =1A,and I _m =250mA	29	45	ns

* Pulse width < 300 µs, duty cycle < 2%

Thermal-Mechanical Specifications:

Characteristics	Symbol	SDURB830	SDURD830	Units
Junction Temperature	TJ	-55 to -	+150	°C
Storage Temperature	T _{stg}	-55 to +150		°C
Typical Thermal Resistance Junction to Case	R _{θJC}	2.3	1.7	°C/W
Case Style		D ² PAK/ DPAK		

Tube Specification

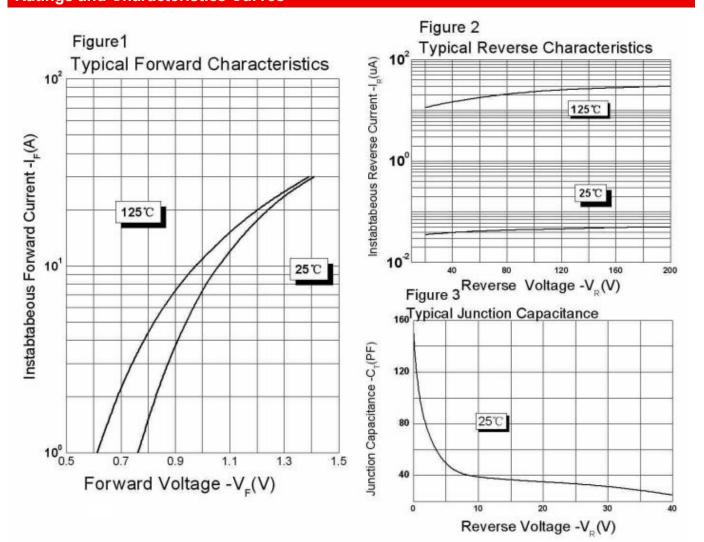
Device	Package	Weight	Shipping
SDURB830	D ² PAK	1.85g	800pcs / reel
SDURB830TR	D ² PAK	1.85g	800pcs / reel
SDURD830	DPAK	0.39g	2500pcs / reel
SDURD830TR	DPAK	0.39g	2500pcs / reel

For information on tape and reel specifications, including part orientation and tape sizes, please refer to our tape and reel packaging specification.

http://www.smc-diodes.com - sales@ smc-diodes.com -



Ratings and Characteristics Curves



SDURB830 SDURD830

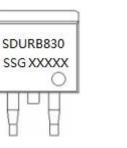




SDURB830 SDURD830



Marking Diagram



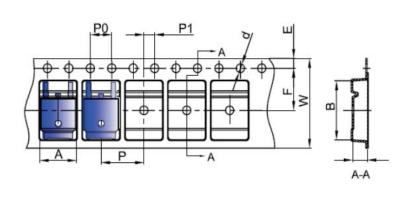
1		
1.1.1.1.1.1.1.1.1.1.1.1.1.1.1.1.1.1.1.1.	OURD	
S	SG XX	XXX
TT		TT
Ц	-	Ц
		11

7

Where XXXXX is YYWWL

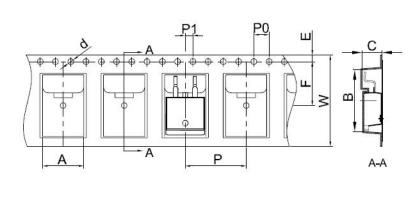
SDUR B/D 8 30 SSG YY WW	= Device Type = Package type = Forward Current (8A) = Reverse Voltage (300V) = SSG = Year = Week
L	= Lot Number
Cautions:	Molding resin Epoxy resin UL:94V-0

Carrier Tape & Reel Specification DPAK



SYMBOL	Millimeters		
STWBOL	Min.	Max.	
А	6.80	7.00	
В	10.40	10.60	
С	2.60	2.80	
d	Φ1.45	Φ1.65	
E	1.65	1.85	
F	7.40	7.60	
P0	3.90	4.10	
Р	7.90	8.10	
P1	1.90	2.10	
W	15.90	16.30	

Carrier Tape & Reel Specification D²PAK



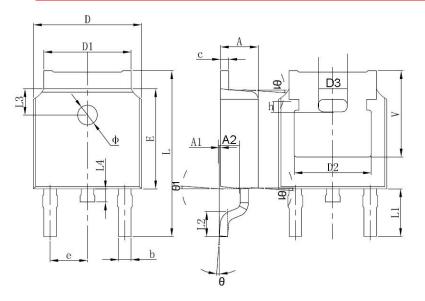
SYMBOL	Millimeters			
STNIDOL	Min.	Max.		
А	10.70	10.90		
В	16.03	16.23		
С	5.11	5.31		
d	1.45	1.65		
E	1.65	1.85		
F	11.40	11.60		
P0	3.90	4.10		
Р	15.90	16.10		
P1	1.90	2.10		
W	23.90	24.30		

• China - Germany - Korea - Singapore - United States •

• http://www.smc-diodes.com - sales@ smc-diodes.com •

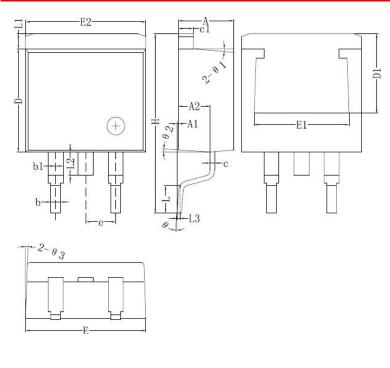


Mechanical Dimensions DPAK



CYMPOL	Millimeters		Inches	
SYMBOL	Min.	Max.	Min.	Max.
A	2.20	2.40	0.087	0.094
A1	0.00	0.127	0.000	0.005
b	0.66	0.86	0.026	0.034
с	0.46	0.60	0.018	0.024
D	6.50	6.70	0.256	0.264
D1	5.13	5.46	0.202	0.215
D2	4.83	4.83 REF.		REF.
E	6.00	6.20	0.236	0.244
e	2.186	2.386	0.086	0.094
L	9.70	10.40	0.381	0.409
L1	2.90	REF.	0.144 REF.	
L2	1.40	1.70	0.055	0.067
L3	1.60	REF.	0.063 REF.	
L4	0.60	1.00	0.024	0.039
Φ	1.10	1.30	0.043	0.051
Θ	0°	8°	0°	8°
h	0.00	0.30	0.000	0.012
V	5.35	5.35 REF.		REF.

Mechanical Dimensions D²PAK



	Dimensions in millimeters			
Symbol	Min.	Typical	Max.	
А	4.47	4.70	4.85	
A1	0	0.10	0.25	
A2	2.59	2.69	2.89	
b	0.71	0.81	0.96	
b1	1.17	1.27	1.37	
С	0.31	0.38	0.61	
c1	1.17	1.27	1.37	
D	8.50	8.70	8.90	
D1	6.40			
E	10.01	10.16	10.31	
E1	7.6			
E2	9.98	10.08	10.31	
е		2.54		
Н	14.6	15.1	15.6	
L	2.00	2.30	2.74	
L1	1.12	1.27	1.42	
L2	1.30		2.20	
L3		0.25BSC		
е	0	-	8°	
e1		5°		
e2		4°		
e3		4°		

- China Germany Korea Singapore United States
- http://www.smc-diodes.com sales@ smc-diodes.com •

SDURB830 SDURD830









DISCLAIMER:

1- The information given herein, including the specifications and dimensions, is subject to change without prior notice to improve product characteristics. Before ordering, purchasers are advised to contact the SMC Diode Solutions sales department for the latest version of the datasheet(s).

2- In cases where extremely high reliability is required (such as use in nuclear power control, aerospace and aviation, traffic equipment, medical equipment, and safety equipment), safety should be ensured by using semiconductor devices that feature assured safety or by means of users' fail-safe precautions or other arrangement.

3- In no event shall SMC Diode Solutions be liable for any damages that may result from an accident or any other cause during operation of the user's units according to the datasheet(s). SMC Diode Solution assumes no responsibility for any intellectual property claims or any other problems that may result from applications of information, products or circuits described in the datasheets.

4- In no event shall SMC Diode Solutions be liable for any failure in a semiconductor device or any secondary damage resulting from use at a value exceeding the absolute maximum rating.

5- No license is granted by the datasheet(s) under any patents or other rights of any third party or SMC Diode Solutions.

6- The datasheet(s) may not be reproduced or duplicated, in any form, in whole or part, without the expressed written permission of SMC Diode Solutions.

7- The products (technologies) described in the datasheet(s) are not to be provided to any party whose purpose in their application will hinder maintenance of international peace and safety nor are they to be applied to that purpose by their direct purchasers or any third party. When exporting these products (technologies), the necessary procedures are to be taken in accordance with related laws and regulations..

• China - Germany - Korea - Singapore - United States •

http://www.smc-diodes.com - sales@ smc-diodes.com -